

A robot line tailored to your specific needs

Join Positive Robotics



ENVIRONMENTS

Robotic solutions for your work environment



PERFORMANCE

Product performance for your productivity



Speed, precision

Our range of robots offers you the ideal combination of speed, rigidity, size and precision. Their unique features make them adaptable to all industries, including sensitive environments.



The CS9 generic controller is equipped with optional SIL3-PLe safety functions for high productivity AND reliable Man-machine collaboration.



Our automated solutions accelerate the future of smart and sustainable production, improve workplace health and safety, help reduce waste and drive improvements in global health.

BEYOND ROBOTS

A committed team at your side



Services packs with responsiveness and

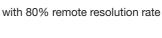
tailored to your employees'

Maintainability guaranteed

Training courses

with 15 years parts







200 service engineers around the world



Highly trained technicians to keep your production running

MyStäubli Portal

Make your life easier by putting everything you need to manage your robot in one place!





CONNECTIVITY AND SOFTWARE

Tools to optimize and control your business



1. Design

Bring your project to life, ensuring the highest standards of safety



Minimize cycle times and extend robot service life




2. Program

Different programming environments to match every programmer's expertise



3. Optimize



4. Monitor

Generate timely alerts to control the production process and prevent breakdowns



Product highlight: SCOPE

A solution to monitor, review and analyze your production to optimize your automation and maintenance processes paving the way to anticipate breakdowns and getting closer to zero downtime.



		TS2- 40	TS2- 60	TS2- 80	TS2- 100		
Standard robots	Load capacity	8.4 kg	8.4 kg	8.4 kg	8.4 kg		
	Reach at wrist	460 mm	620 mm	800 mm	1000 mm		
	Number of axes	4	4	4	4		
	Repeatability X-Y (ISO 9283)	± 0.01 mm	± 0.01 mm	± 0.015 mm	± 0.02 mm		
	Stroke	200 mm or 400 mm (option)					
	Protection class (wrist)	Up to IP65	Up to IP65	Up to IP65	Up to IP65		
	Cycles per minute (4 axis), Max cartesian speed (6 axis)	240 ppm	220 ppm	200 ppm	170 ppm		
	Weight	38 kg	39 kg	40 kg	41 kg		
	Multiple mounting attachments	Floor / Ceiling					
	Food oil NSF H1	\checkmark	\checkmark	\checkmark	\checkmark		
	Robot controller	CS9 LP	CS9 LP	CS9 LP	CS9 LP		
Collaborative options	Unique modular SIL3-PLe safety functionalities (option)						
	POWER cobot TX2touch range (safe touch skin)						

































	CS9 LP	CS9 MP	CS9 HP		
Dimensions (LxWxH)	270 x 445 x 365 mm	297 x 445 x 365 mm	780 x 680 x 650 mm		
Weight	38 kg	44 kg	78 kg		
Features	1 GB RAM / USB ports / 2 GB CFAST / Serial link RS232, 2 Ethernet ports (Socket, FTP Server/Client) / Web server / EtherCAT Master / Modbus TCP/IP Server & Client, Sercos III Slave, Ethernet IP Adapter, ProfiNet IO-Device, EtherCAT Slave, PowerLink Controlled Node, FSoE Slave				
PCle card: ASI Master, CCLink Client, Profibus DP Master & Slave, Ethernet IP Scanner & Adapter, ProfiNet Device, EtherCAT Master & Slave, Sercos III Master & Slave, PowerLink Controlled Node Options Remote I/O Industrial chassis with air-to-air heat exchanger OPC UA server					

SP2 manual control unit



3	handed user) and robustness to deliver advantages in
	 Built-in programming, maintenance and supervision,
Almin's SP2	 Safety functions (3-position dead-man control, emerge
STÄUBLI	 Ease of use, graphics and intuitive interface,
	 Integrated Web technology.

Mobile robotics











				1			<u> </u>			
TX2- 40	TX2- 60	TX2- 60L	TX2- 90	TX2- 90L	TX2- 90XL	TX2- 140	TX2- 160	TX2- 160L	TX2- 200	TX2- 200L
2 kg	4.5 kg	3.7 kg	14 kg	12 kg	7 kg	40 kg	40 kg	25 kg	170 kg	110 kg
515 mm	670 mm	920 mm	1000 mm	1200 mm	1450 mm	1510 mm	1710 mm	2010 mm	2209 mm	2609 mm
6	6	6	6	6	6	6	6	6	6	6
± 0.02 mm	± 0.02 mm	± 0.03 mm	± 0.03 mm	± 0.035 mm	± 0.04 mm	± 0.05 mm	± 0.05 mm	± 0.05 mm	± 0.045 mm	± 0.055 mm
IP65 (67)	IP65 (67)	IP65 (67)	IP65 (67)	IP65 (67)	IP65 (67)	IP65 (67)	IP65 (67)	IP65 (67)	IP65 (67)	IP65 (67)
8.6 m/s	8.4 m/s	11.1 m/s	10.9 m/s	11.1 m/s	11.6 m/s	9.5 m/s	10.3 m/s	12.2 m/s	12 m/s	14 m/s
29 kg	52 kg	53 kg	114 kg	117 kg	119 kg	250 kg	260 kg	265 kg	980 kg	1000 kg
360° mounting possibility						Floor / Ceiling		Floor / Ceiling ^(*)		
\checkmark	✓	\checkmark	\checkmark	\checkmark	\checkmark	\checkmark	\checkmark	\checkmark	\checkmark	\checkmark
CS9 LP	CS9 LP	CS9 LP	CS9 LP	CS9 LP	CS9 LP	CS9 MP	CS9 MP	CS9 MP	CS9 HP	CS9 HP
	\checkmark	✓	\checkmark	✓	\checkmark	\checkmark	\checkmark	\checkmark	\checkmark	\checkmark
	✓	✓	✓	✓	✓					























































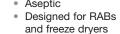


























































Stäubli Units Representatives/Agents

Global presence of the Stäubli Group

www.staubli.com

